




## INTERLOC LOCKER TYPE

## INTERLOC G STYLE 1 DOOR IRONING BOARD UNIT

- ▶ G Style Ironing Unit 1450mm high x .442mm wide 1 x rectangular door plinth 450mm high black (Standard) to suit integrated seating.
- ▶ Coloured plinth available upon request
- Cavity behind to allow for lead to plugged into GPO
- Interloc advise GPO to be provided by others at a height of 1800mm off the FFL to allow access to GPO once unit is installed.
- Ironing board 950mm extended.
- ▶ Robin Hood ironing station includes board and cover
- Iron supplied
- Hardwired
- ▶ Timer
- White carcass
- ▶ Timber laminate
- ▶ Bulkheads available
- ▶ End Panels / Filler Panels to suit
- Interloc Numbering coloured labels or option for printed labels at extra cost
- Sloping Tops (optional)
- Coloured Internals (optional)



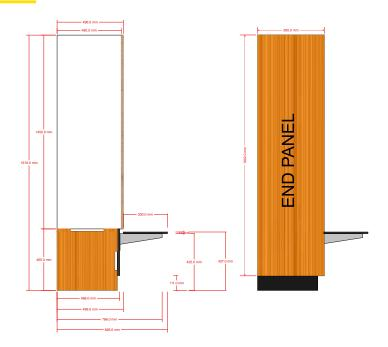


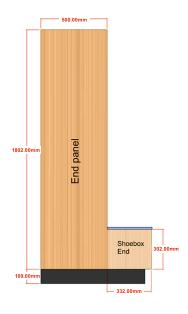


REVIT Portal portal.interloc.com.au

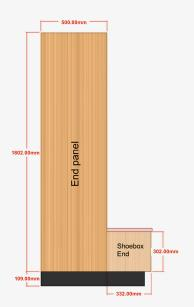
Locker Builder
(separate to Revit)

## **SEATING**

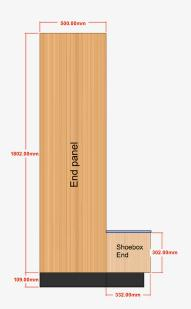




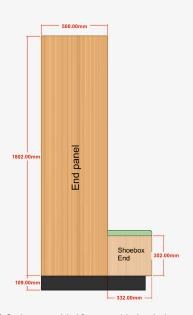




G Style seat with 25mm postformed high pressure laminate Open shoe storage shown



G Style seat with compact laminate seating
Open shoe storage shown
13mm Laminex Classic Oak (standard)
Other colours available on request
but may incur additional cost



G Style seat with 43mm padded upholstery

Open shoe storage shown

